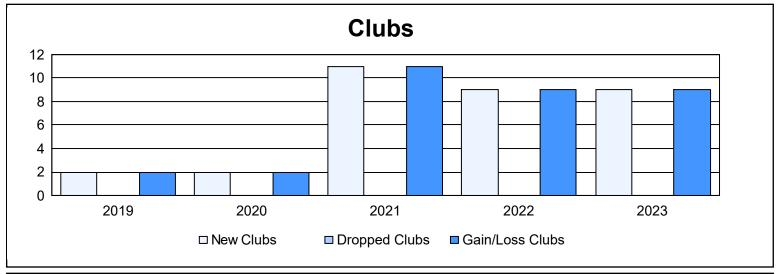
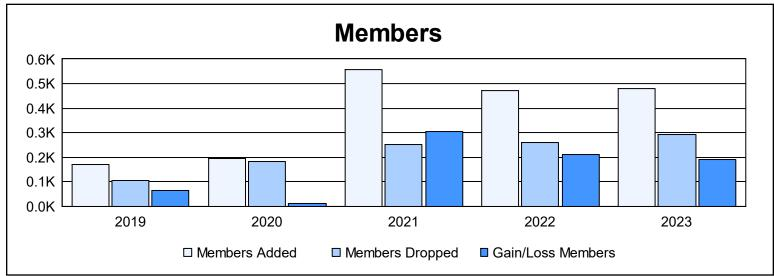
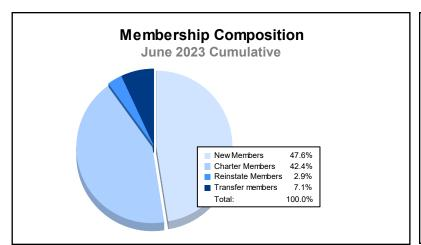
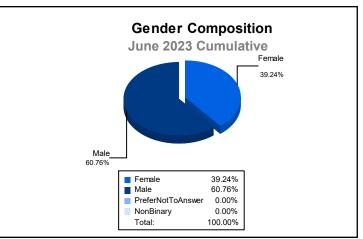
District 404 B4 As of June 2023 Cumulative

Year	New Clubs	Dropped Clubs	Gain/ Loss Clubs	New Members	Charter Members	Reinstate Members	Transfer Members	Total Member Added	Total Members Dropped	Gain/ Loss Members
2018-2019	2	0	2	108	60	2	0	170	105	65
2019-2020	2	0	2	119	47	22	5	193	183	10
2020-2021	11	0	11	293	257	7	2	559	253	306
2021-2022	9	0	9	223	223	20	5	471	258	213
2022-2023	9	0	9	229	204	14	34	481	291	190
Average	7	0	7	194	158	13	9	375	218	157









MBR0065 Page 2 of 2 3/6/2024 2:34:16PM